



SCANIA POWER GENERATION ENGINE: EU STAGE V

# **13-LITRE ENGINE**



#### **Engine description**

DC13 320A, 397-404 kW (450-450 kVA)

Engine speed	1,500/1,800 rpm
Emission compliance	EU Stage V
Rating	PRP
No of cylinders	6 in-line
Working principle	4-stroke
Displacement	12.7 litres
Weight	1,050 kg (excluding oil and coolant)
Oil capacity	34-45 litres (standard oil sump)
Electrical system	1-pole 24 V

Scania's power generation engines for emission level EU Stage V are based on a robust design for superior operating economy and reliability. With their modular design, the engines offer easy installation for the producer of the equipment as well as easy access to daily checks and service for the operator. The engines can be fitted with many accessories such as air cleaners, PTOs, exhaust fittings and cooling packages, to suit a variety of installations.

Scania's EU Stage V engines are equipped with a Scania developed extra high pressure fuel injection system based on common rail technology, and a turbocharger optimized for operation in combination with the exhaust gas aftertreatment system. Together with Scania's Engine Management System, the result is an engine that fulfils the strictest exhaust emission requirements, with low fuel consumption and a high torque.

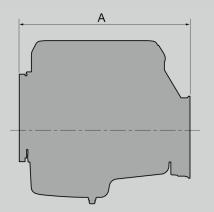
#### Standard equipment

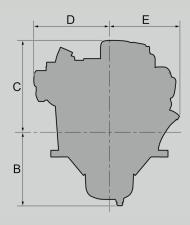
- Scania Engine Management System, EMS
- Extra high pressure fuel injection system, XPI
- Variable Geometry Turbocharger
- Saver ring in cylinder liner
- Fuel filter and extra pre-filter with water separator
- Thermal recirculation fuel heater
- · Oil filter, full flow
- · Centrifugal oil cleaner
- Oil cooler, integrated in cylinder block
- Oil filler, in cylinder block
- · Deep front oil sump
- Oil dipstick, in cylinder block
- Magnetic drain plug for oil draining
- Starter motor, 1-pole 6.0 kW
- Alternator, 1-pole 100 A
- Flywheel, SAE 14
- Silumin flywheel housing, SAE 1 flange
- Front-mounted engine suspension
- Particulate filter and SCR in 2-unit distributed aftertreatment system
- Open crankcase ventilation

# **Dimensions**

A Overall length	1,378
<b>B</b> Centre of crankshaft to bottom	448
C Centre of crankshaft to top	665
<b>D</b> Centre of crankshaft to right-hand side	469
E Centre of crankshaft to left-hand side	472

All dimensions indicated in mm.





#### **Technical data**

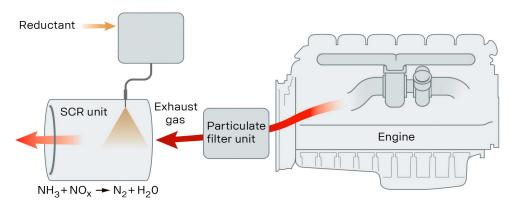
	1,500 rpm (50 Hz)	1,800 rpm (60 Hz)	Unit
Gross power	397	404	kW
	450	450	kVA
Gross torque	2,527	2,143	Nm
Fuel consumption			
full load	192	200	g/kWh
3/4 load	188	194	g/kWh
1/2 load	193	198	g/kWh
Reductant consumption at full load	20	18	g/kWh
Heat rejection			
to coolant	131	136	kW
to exhaust gas	265	293	kW
to charge air	74	87	kW
to surrounding air	36	38	kW
Air consumption	31	35	kg/min
Air temperature			
upstream of charge air cooler	192	196	°C
downstream of charge air cooler	48	48	°C
Pressure in intake manifold	2.2	2.0	bar
Pressure drop in charge air cooler	0.10	0.15	bar
Exhaust flow	32	36	kg/min
Exhaust temperature	482	471	°C





EMISSION COMPLIANCE EU STAGE V

# **EXHAUST GAS AFTERTREATMENT SYSTEM**



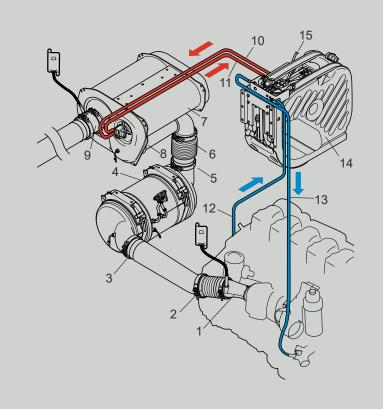
The emissions of particulate matter are filtered through a ceramic structure, that only allows particles smaller than a defined size to pass. When the filter is filled with soot particles to a specific amount, it is regenerated automatically.

SCR technology: A chemical process is started when reductant, a urea and water mixture, is injected into the exhaust gas stream. During injection, the water evaporates, and the urea breaks down to form ammonia. The ammonia then reacts with the nitrogen oxide gases in the catalytic converter and forms harmless products such as nitrogen gas and water.

SCR (Selective Catalytic Reduction) technology, in combination with a particulate filter and an oxidation catalytic converter (integrated in the particulate filter unit), is used on Scania's EU Stage V engines to reduce the NOx and particle content in the exhaust gases in the best possible way.

## **Mechanical system**

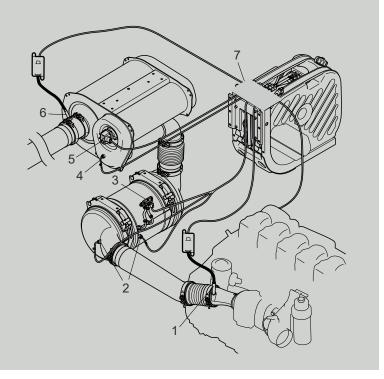
	Standard	Optional
1 Exhaust bend	20° bend	90° bend, exhaust brake
2 Exhaust bellows	-	V
3 Flange	-	√
4 Particulate filter unit	with 90° outlet	with straight outlet
5 Flange	-	V
6 Exhaust bellows SCR	-	V
7 SCR unit	√	-
8 Flange	-	V
9 NOx flange from SCR unit	Ø127 mm, V-clamp	Ø114, 130, 155 mm
10 Reductant pressure hose	2.5 m	4.0 m, 5.0 m, 6.5 m
11 Reductant return hose	2.5 m	4.0 m, 5.0 m, 6.5 m
12 Coolant hose for heating of tank and pump	-	-
13 Coolant return hose	-	-
14 Reductant tank	381	45 I, 60 I, 63 I, 70 I
15 Reductant tank bleed hose	0.8 m	3.3 m



### **Electrical system**

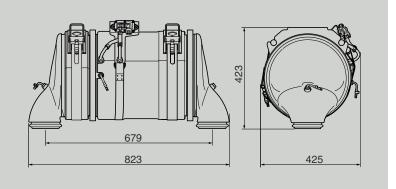
- 1 NOx sensor upstream with control unit
- 2 Exhaust gas temperature sensors on particulate filter unit
- 3 Differential pressure sensor
- 4 Exhaust gas temperature sensor on SCR unit
- 5 Reductant doser
- 6 NOx sensor downstream with control unit
- 7 Electrical interface to exhaust gas aftertreatment system

All components are standard equipment. Standard cable length 3.0 m, optional length 4.5 m, 6 m (9 m).



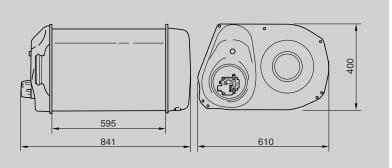
#### Particulate filter unit

Weight: 31 kg



#### **SCR** unit

Weight: 73 kg



# Reductant tank, 38 litres

Available sizes	Total volume	Filling volume
38 litres	50 litres	38 litres
45 litres	60 litres	45 litres
60 litres	75 litres	60 litres
63 litres	80 litres	63 litres
70 litres	90 litres	70 litres

