

## **ONIS VISA Zeus Dry Prime**

## Model: MTZ.DS55.SS



ALL DICTLIBES	SHOWN	ARE FOR	OITARTZII I	N PURPOSE ONLY

MAIN DATA	
Max. flow	<b>540</b> m3/hour
Max. Max head	<b>33</b> mwc
Solids handling	<b>76</b> mm
Suction connection	DN150 PN16
Delivery connection	ANSI 6"
Fuel tank	<b>200</b> ı.

DIMENSIONS AND WEIGHT				
Width	1367 mm			
Length	2477 mm			
Height	1787 mm			
Weight	1600 Kg (approx)			

The **Zeus Dry Prime rang**e delivers fast dewatering solutions to sites where a power source is not available. Using a Pioneer pump featuring a 100% mechanical priming system, the Zeus Dry Prime motorpumps quickly prime and reprime, even from dry conditions.

#### PUMP



Brand	Pioneer
Model	PP66S10T E0 410

Pump casing: 65-42-12 ductile iron with 280 BHN hardness

Enclosed impeller: CA6NM Self-hardening Stainless Steel with 13%

chromium with 360BHN hardness

Pump shaft: 1144 Stress Proof Steel Chromed

Bearings: Dual angular contact drive end bearings

**Priming system:** Mechanically Driven Diaphragm Style vaccum pump

Air removal capab.: 85 m3/h (50 cfm) Float box: Single chamber with positive sealing air separation. Stainless

steel float ball and linkage

Discharge Check Valve: Swing Style – ductile iron with Buna-n Disc

#### ENGINE





Brand	HYUNDAI (DOOSAN)
Model	D18
Gross Power	41 kW @ 2200 rev/min
Displacement	1,8  .
N° cylinders	3
Cooling system	Water cooled
Exhaust emission	Stage V

### CONTROL PANEL

Controller model NT5 by Nettuno



Auto start/stop system

 $Switch\ manual-0-Automatic$ 

Tachometer

Hour counter

Warning lights "oil and engine temperature"

Warning light "auto stand-by"

GPRS – VISA Web supervisor & APP

Geolocation and Geo-fencing

Soot / Ash filter control

Two float switches (min/max level) support for automatic operation

The data contained in this document is nominal and refers to the standard equipped model and is not binding. Visa S.p.A. reserves the right to revise the information without notice.

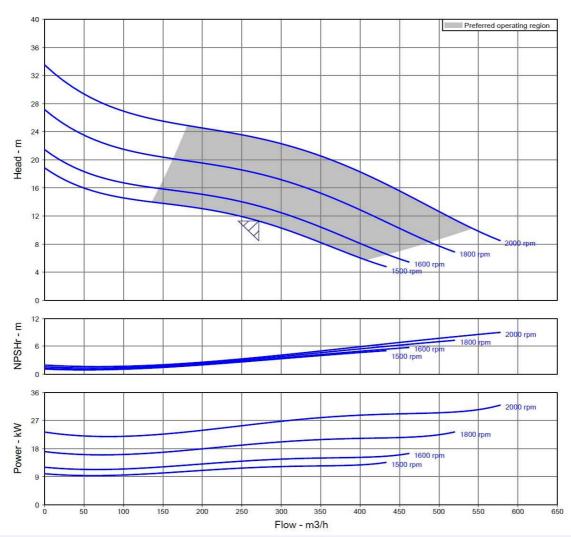


# **ONIS VISA Zeus Dry Prime**

Model: MTZ.DS55.SS

#### MULTI-SPEED PERFORMANCE CURVE

World-class performance: Using high efficiency pumps and top performance diesel engines, the Zeus Dry Prime units offer high performance and efficiency to ensure predictable and timely job completion with minimal operating expenses



Description : PP66S10 Stages : 1 Differential head / pressure, rated : 11.28 m

Fluid density, rated / max : 0.998 / 0.998 kg/dm3

Power, rated : 12.01 kW NPSH required : 2.91 m

 Speed, rated
 : 1500 rpm

 Based on curve number
 : 66S10

 Efficiency
 : 69.34 %

 Viscosity
 : 1.00 cSt

Cq/Ch/Ce/Cn [ANSI/HI 9.6.7-2010] : 1.00 / 1.00 / 1.00 / 1.00

Impeller diameter, rated : 241 mm

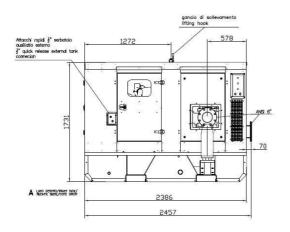
Saved Date : 20 Jan 2022 3:25 AM

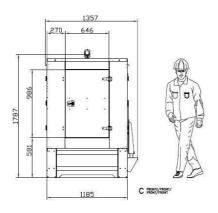


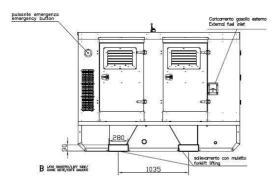
# **ONIS VISA Zeus Dry Prime**

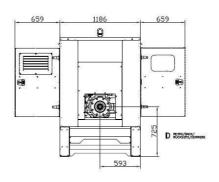
### **Model: MTZ.DS55.SS**

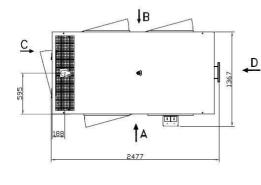
#### PRELIMINARY DIMENSIONS

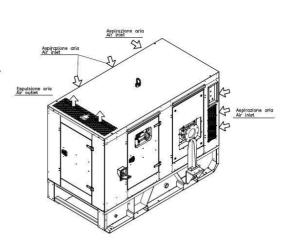












## Nettuno motorpumps designed & built by VISA SPA • Complete in-house design & production

- Over 45 years of experience in the motorpumps sector
- In-house extensive testing facility
- · Modern & functional design
- Durable materials
- Customizations available

The data contained in this document is nominal and refers to the standard equipped model and is not binding. Visa S.p.A. reserves the right to revise the information without notice