

# **ONIS VISA Zeus Dry Prime**

## Model: MTZ.V175.SS



ALL PICTURES SHOWN	A DE EOD ILLICTRAT	ON DUDDOCE ONLY
ALL PICTURES SHOWN	ARE FOR ILLUSTRATI	ION PURPOSE ONLY

MAIN DATA	
Max. flow	1589 m3/hour
Max. Max head	25 mwc
Solids handling	95 mm
Suction connection	DN300 PN10
Delivery connection	<b>ANSI 12"</b>
Fuel tank	<b>850</b> ı.

DIMENSIONS AND V	VEIGHT
Width	2086 mm
Length	4300 mm
Height	2497 mm
Weight	4400 Kg (approx)

The **Zeus Dry Prime rang**e delivers fast dewatering solutions to sites where a power source is not available. Using a Pioneer pump featuring a 100% mechanical priming system, the Zeus Dry Prime motorpumps quickly prime and reprime, even from dry conditions.

### PUMP



Brand	Pioneer
Model	PP1212S17T E0 311

Pump casing: 65-42-12 ductile iron with 280 BHN hardness

 $\textbf{Enclosed impeller:} \ \mathsf{CA6NM} \ \mathsf{Self-hardening} \ \mathsf{Stainless} \ \mathsf{Steel} \ \mathsf{with} \ \mathsf{13\%}$ 

chromium with 360BHN hardness

Pump shaft: 1144 Stress Proof Steel Chromed

Bearings: Dual angular contact drive end bearings

Priming system: Mechanically Driven Diaphragm Style vaccum pump

Air removal capab.: 1 x 50 cfm m3/h (50 cfm)

**Float box:** Single chamber with positive sealing air separation. Stainless steel float ball and linkage

Discharge Check Valve: Swing Style – ductile iron with Buna-n Disc

### ENGINE



Brand	VOLVO
Model	TAD581VE
Gross Power	129 kW @ 2300 rev/min
Displacement	5,13 l.
N° cylinders	4
Cooling system	Water cooled
Exhaust emission	Stage V

## CONTROL PANEL

Controller model NT5 by Nettuno



Auto start/stop system

 $Switch\ manual-0-Automatic$ 

Tachometer

Hour counter

Warning lights "oil and engine temperature"

Warning light "auto stand-by"

GPRS – VISA Web supervisor & APP

Geolocation and Geo-fencing

Soot / Ash filter control

Two float switches (min/max level) support for automatic operation

The data contained in this document is nominal and refers to the standard equipped model and is not binding. Visa S.p.A. reserves the right to revise the information without notice.

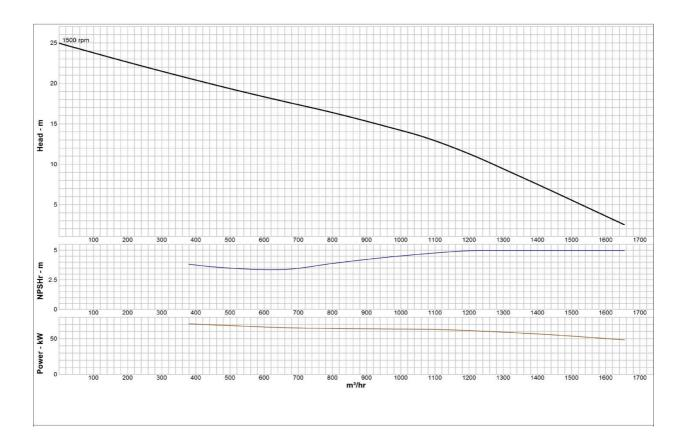


# **ONIS VISA Zeus Dry Prime**

Model: MTZ.V175.SS

### MULTI-SPEED PERFORMANCE CURVE

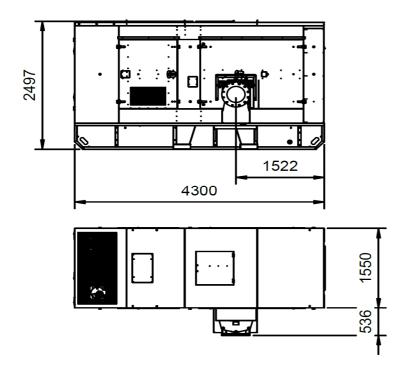
World-class performance: Using high efficiency pumps and top performance diesel engines, the Zeus Dry Prime units offer high performance and efficiency to ensure predictable and timely job completion with minimal operating expenses

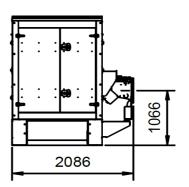


# **ONIS VISA Zeus Dry Prime**

Model: MTZ.V175.SS

### PRELIMINARY DIMENSIONS





# Nettuno motorpumps designed & built by VISA SPA • Complete in-house design & production

- Over 45 years of experience in the motorpumps sector
- · In-house extensive testing facility
- · Modern & functional design
- Durable materials
- · Customizations available

The data contained in this document is nominal and refers to the standard equipped model and is not binding. Visa S.p.A. reserves the right to revise the information without notice