

ONIS VISA Zeus Dry Prime

Model: MTZ.P100.SS



ALL PICTURES SHOWN	ARE FOR ILLUSTRATION	PURPOSE ONLY

MAIN DATA	
Max. flow	900 m3/hour
Max. Max head	44 mwc
Solids handling	76 mm
Suction connection	ANSI 8"
Delivery connection	ANSI 8"
Fuel tank	500 ı.

DIMENSIONS AND WEIGHT		
Width	1425 mm	
Length	2925 mm	
Height	2240 mm	
Weight	2400 Kg (approx)	

The **Zeus Dry Prime rang**e delivers fast dewatering solutions to sites where a power source is not available. Using a Pioneer pump featuring a 100% mechanical priming system, the Zeus Dry Prime motorpumps quickly prime and reprime, even from dry conditions.

PUMP



Brand	Pioneer
Model	PP88S12L7 E0 311

Pump casing: 65-42-12 ductile iron with 280 BHN hardness

Enclosed impeller: CA6NM Self-hardening Stainless Steel with 13% chromium with 360BHN hardness

Pump shaft: 1144 Stress Proof Steel Chromed

Bearings: Dual angular contact drive end bearings

Priming system: Mechanically Driven Diaphragm Style vaccum pump

Air removal capab.: 85 m3/h (50 cfm)

Float box: Single chamber with positive sealing air separation. Stainless

steel float ball and linkage

Discharge Check Valve: Swing Style – ductile iron with Buna-n Disc

ENGINE



Brand	PERKINS
Model	1104C-44T
Gross Power	74 kW @ 2200 rev/min
Displacement	4,4 .
N° cylinders	4
Cooling system	Water cooled
Exhaust emission	Stage II

CONTROL PANEL

Controller model NT5 by Nettuno



Auto start/stop system

Switch manual – 0 – Automatic

Tachometer

Hour counter

Warning lights "oil and engine temperature"

Warning light "auto stand-by"

GPRS – VISA Web supervisor & APP

Geolocation and Geo-fencing

Soot / Ash filter control

Two float switches (min/max level) support for automatic operation

The data contained in this document is nominal and refers to the standard equipped model and is not binding. Visa S.p.A. reserves the right to revise the information without notice

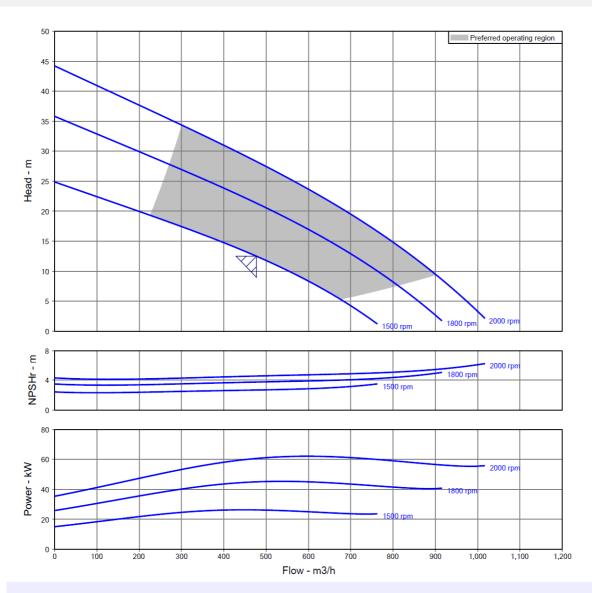


ONIS VISA Zeus Dry Prime

Model: MTZ.P100.SS

MULTI-SPEED PERFORMANCE CURVE

World-class performance: Using high efficiency pumps and top performance diesel engines, the Zeus Dry Prime units offer high performance and efficiency to ensure predictable and timely job completion with minimal operating expenses



Description : PP88S12 Stages : 1 Differential head / pressure, rated : 12.50 m

Fluid density, rated / max : 0.998 / 0.998 kg/dm3

 Power, rated
 : 26.29 kW

 NPSH required
 : 2.67 m

 Speed, rated
 : 1500 rpm

 Based on curve number
 : 88S12

 Efficiency
 : 61.68 %

 Viscosity
 : 1.00 cSt

Cq/Ch/Ce/Cn [ANSI/HI 9.6.7-2010] : 1.00 / 1.00 / 1.00 / 1.00

Impeller diameter, rated : 279 mm

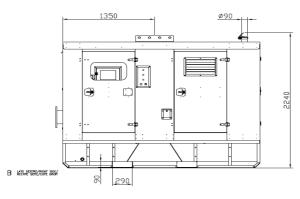
Saved Date : 20 Jan 2022 4:16 AM

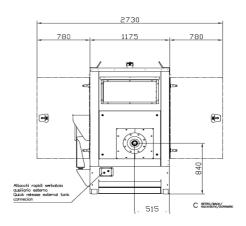


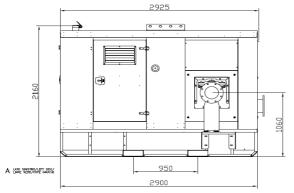
ONIS VISA Zeus Dry Prime

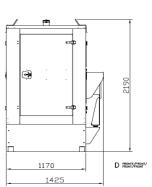
Model: MTZ.P100.SS

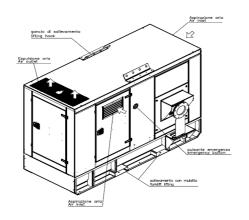
PRELIMINARY DIMENSIONS

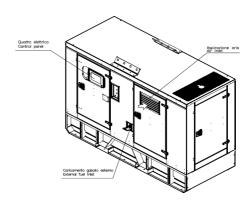












Nettuno motorpumps designed & built by VISA SPA • Complete in-house design & production

- Over 45 years of experience in the motorpumps sector
- In-house extensive testing facility
- Modern & functional design
- · Durable materials
- · Customizations available

The data contained in this document is nominal and refers to the standard equipped model and is not binding. Visa 5,p.A. reserves the right to revise the information without notice